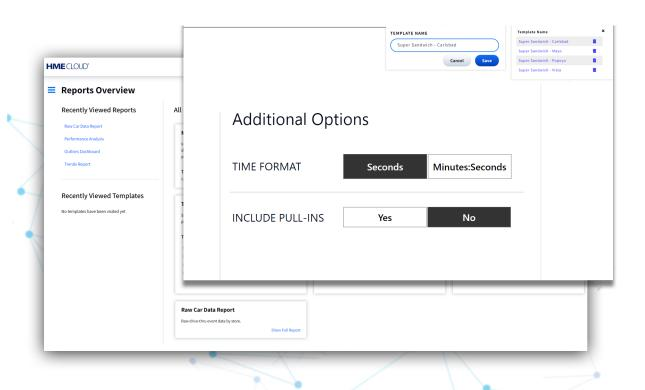
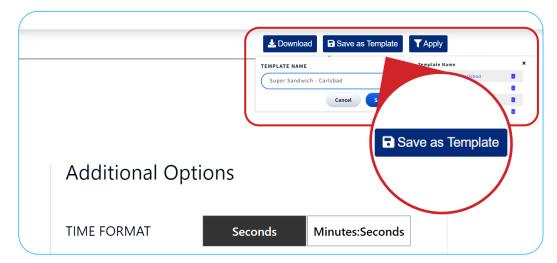


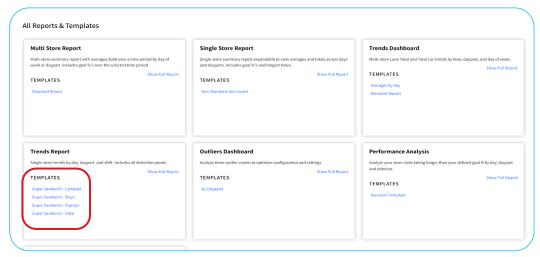
## Saving **Report Templates** in the HME CLOUD® Reporting System



## **Saving a Report Template**

- 1. Once you have input your Report preferences for Multi Store, Single Store, or Trends Reports, you may click **Save as Template** to name and save the Report Template.
- 2. To access and existing template, click **Apply** and select your desired Report Template.
- 3. New and previously created templates will also be available on the Reports Overview page.





For help, call 800.848.4468 (options 1,2, and 3) or email: support@hme.com

2 of 2